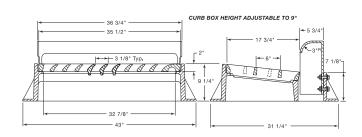
877-903-7246 www.trenchdrainsupply.com

R-3246-CL

Combination Inlet Frame, Grate, Curb Box

Heavy Duty





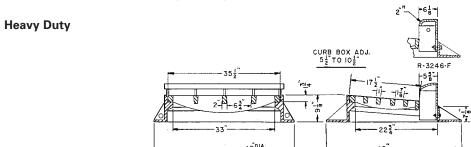
CATALOG NUMBER	GRATE TYPE	SQ. FT. OPEN	WEIR PERIMETER LINEAL FEET
R-3246-CL	L	1.6	5.8
R-3246-CL	С	2.1	5.8

Standard Grate (shown): Type L Also available with grate Type C.



R-3246-E

Combination Inlet Frame, Grate, Mountable Curb Box





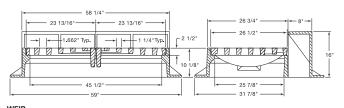
CATALOG NUMBER	GRATE TYPE	SQ. FT. OPEN	WEIR PERIMETER LINEAL FEET
R-3246-E	С	1.6	5.8

Also available with 2" radius curb box, order R-3246-F.

R-3247-2D

Combination Inlet Frame, Grates, Curb Box

Heavy Duty






CATALOG NUMBER	GRATE TYPE	SQ. FT. OPEN	PERIMETER LINEAL FEET
R-3247-2D	R	3.8	8.4
R-3247-2L	L	4.6	8.4
R-3247-2Q	Q	1.8	8.4

Can be furnished without curb box, see **R-3572** and **R-3573** series. Available with 2-piece Type Ω grate, order **R-3247-2Q**. Available with 2-piece Type L grate, order **R-3247-2L**.

Standard Grate (shown): Type R



Type L